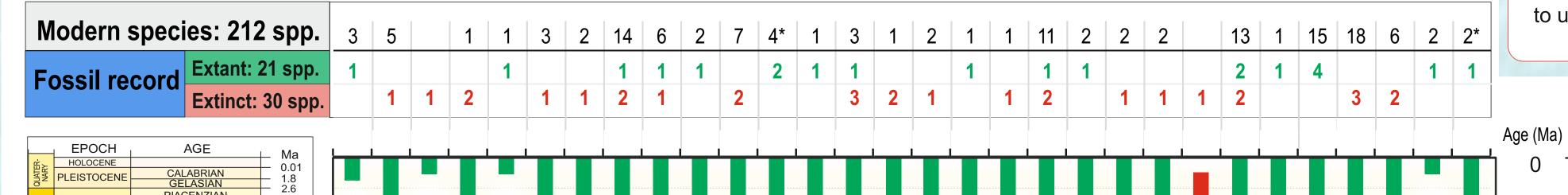
Origins of coral diversity in Southeast Asia

Nadia Santodomingo¹, Kenneth Johnson¹, Willem Renema², and the Throughflow Project

¹ Natural History Museum. Palaeontology Department. Cromwell Road. SW7 5BD. London. nsantodomingo@gmail.com ² Netherlands Centre for Biodiversity Naturalis, P.O. Box 9517, 2300 RA Leiden, The Netherlands.


Fossil AZ-coral genera and first occurrences

This table shows the current knowledge of AZ-coral taxa, based on inventories of recent species (Cairns and Zibrowius, 1997) and fossil coral collections at NCB Naturalis and the Natural History Museum. A total of 51 fossil AZ-coral species have been recognised, from which 30 are extinct and 21 are present in modern fauna. The genus *Conosmilia* is the only one extinct. The first occurrences of the different AZ-coral genera are illustrated in the graph below.





Evolution: First occurrences of fossil corals can be used for the calibration of molecular clocks in phylogenetic analysis. **Climate archivals**: Preservation can be excellent allowing geochemical analysis to understand the palaeoenviroments.

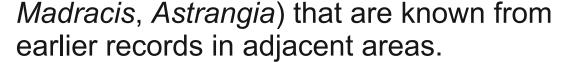


THROUGHFLOW

Detail of calicular margin of Caryophyllia sp. TF 526 (Bengalon

Late occurrence of common genera (e.g.


Pl	LIOCENE -	ZANCLEAN	5.3	cis	й.)	elia																	SYL		5
		MESSINIAN	7.2	*Madracis	(Coen.)	Cyathelia				chus				snu	Odon.)								pachy		
	ц Ц	TORTONIAN	11.6	W*	strangia	ତ				onotro				cyathu.									Endopa	1	0 -
<u>ц</u>	U U U U	SERRAVALLIAN	13.8		trar					uo;				Nou	nus								Ш		
5	MIOCENE 	LANGHIAN	16.0		Asi								S	, ,	n.) cyathus					S				1	5 📘
	E E	BURDIGALIAN	- 20.4			critics	pora		can.)	athus	snu		acyathus aia		(Acı nanc	(Aplo.)	athus			hide 'um		a	ammia	2	0 -
		AQUITANIAN	- 23.0		Cat		adre niphy	hyllia	A)	cya	/ath	elia	rac	0	athus (A Stephai	Snu	CVB			otroci labell		illyn	DS:		
		CHATTIAN		ı.)		Cyaliful	Anthemi	Q	ophyllia	Deltocyathus	leterocyathus	Lophelia	Phyllanoia		nocyatr St	Trochocyathus	Tropidocv		Flabellum	<i>Place</i> <i>Truncatofl</i>		Dendrophyllia	*Heteropsammia	2	5
ENE OLIGO		RUPELIAN	28.4	is (Bath.)					Cary		! *			- č	Stepna IS	Troc		† Con	Fla	Ţ				3	0 -
	Ц Ч	PRIABONIAN	- 33.9	/athu											/athu	snų;						elliyindon		3	5
OCEN	EOCENE	BARTONIAN	- 40.4	ngiacyathus											S Trochocyathus	Notocyathus					-			4	0 -
	ШМ			Fu		-1									Tro	Noi						Dal			5
	~	~		POCI FL	NGRHIZANGI	DAE	IDAE AN	ſE				CARY	OPHYLLI	IDAE			TURB	F	LABEL	LIDAE	DEI	NDRO	PHYLLIIDA		



Most first occurrences of AZ-coral genera are from the Early to Middle Miocene.

Paucity of AZ-corals or "Oligocene gap"? Some recent studies in the area include earlier records of *Lophelia* and few other species.

The Eocene is represented by a single locality in Java, containing 4 species.



AZ-corals show the same pattern as shallow Z-corals: most first occurrences are from the Early to Middle Miocene. This supports the idea that plate tectonics and other regional processes (climatic events) are the main factors involved in the diversification of this area.

No fossil record is known for the basal clades of Scleractinians in this region (Fam. Micrabaciidae).

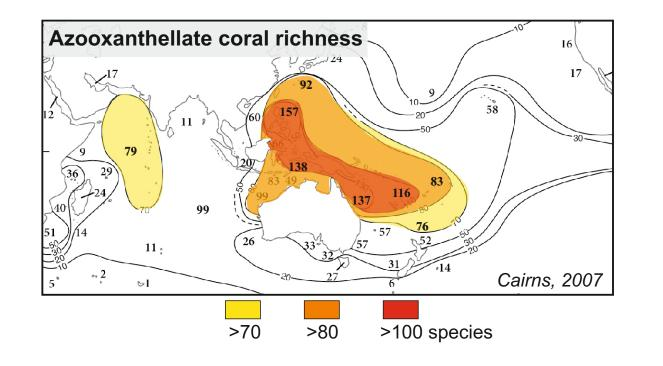
More than half of known fossil AZ-coral species became extinct, suggesting high rates of origination.

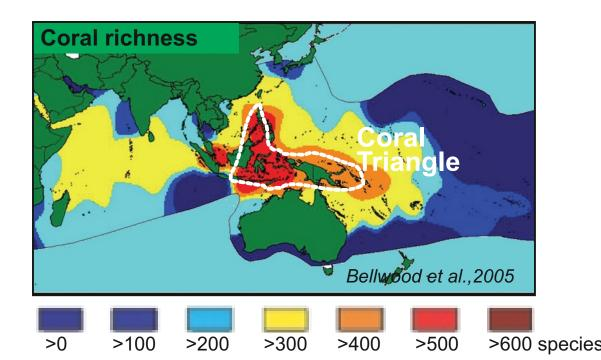
A. Madracis myriaster, B. Fungiacyathus (Bathyactis) eocaenica, C. Astrangia (Coenangia) polygonalis, D-E. Madrepora sp., F. Caryophyllia sp. G. Deltocyathus sp., H. Heterocyathus aequicostatus, ct-scan reconstruction, I. Paracyathus cf. javana, J. Stephanocyathus (Odontocyathus) sp., K. Notocyathus viola, L. Truncatoflabellum variabile, M. Flabellum patens, N. Dendrophyllia rutteni, O. Balanophyllia javaensis (?). Scale bar= 5mm in B-D,F,H-O; scale bar= 1mm in E; scale bar= 2.5 mm. Images: A-C, K-O from Leloux and Renema, 2007.

In combination with parallel studies on shallow water ecosystems, these new data provide insights to the origins of the high diversity in this region.

Biological and Geological context

Southeast Asia hosts the maximum centre of marine diversity for both azooxanthellate (AZ-) and zooxanthellate (Z-) corals. Various hypotheses have been proposed to explain this pattern (centre of originiation, accumulation, survival), for which fossils could offer key information. However, the fossil record is still markedly undersampled.





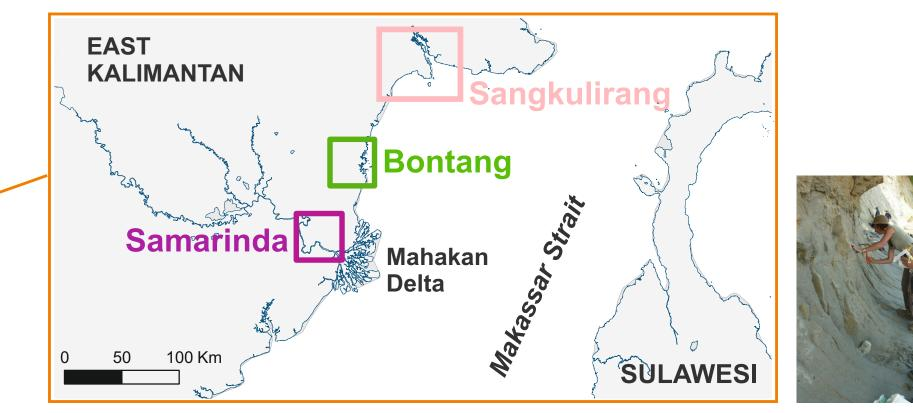
Evidence from palaeontological and molecular studies suggests that the Miocene was an important period for diversification in the region. Reef development during the Cenozoic has been linked to major global climatic changes, such as the Middle Miocene Climatic Optimum, when corals reached its acme, followed by their decrease during the gradual ocean cooling after this period.

Historical collections

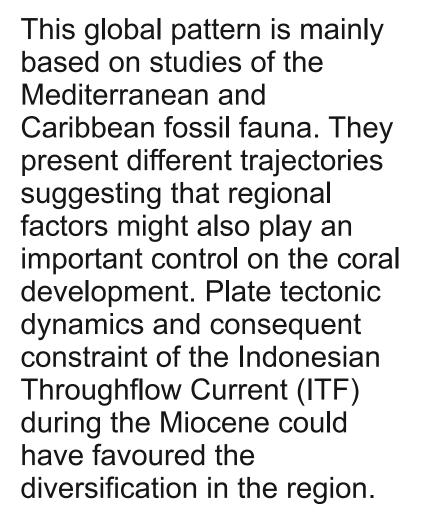
Most fossil corals were collected by geologist employed by the Dutch Government, during their explorations of mineral resources in Indonesia (Netherlands East Indies). First collections were made by Junghuhn (1809-1864) and J.K.L. Martin (1851-1942), followed by Wanner, Gerth, Verbeek, Rutten, Leupold and Umbgrove, with last expeditions by the end of the 40's. Monographies of this fossil coral fauna include Martin (1880, 1917), Felix (1913, 1921), Gerth (1921-1933) and Umbgrove (1926-1950). We are currently examining the identifications and taxonomic status of these collections.

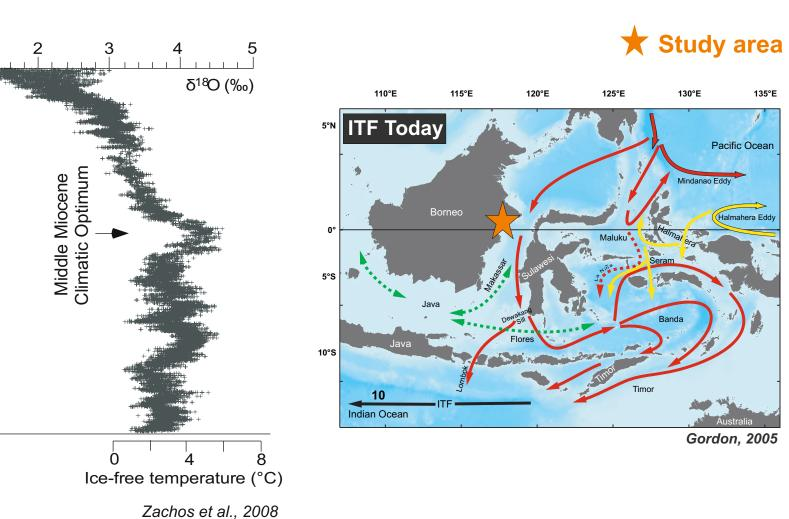
The Throughflow Expeditions

The Throughflow network includes five major topics: palaeoceanography, palaeocology, stratigraphy, geochemistry and biodiversity. Researchers of seven European institutions work in close collaboration with the Geological Survey in Indonesia.









Sampling in outcrop TF530

Pliocene (Sangkulirang Bay)

Two expeditions were carried out in Nov-Dec 2010 and Jun-Jul 2011 resulting in the collection of about 3 tons of coral specimens of Million years old). Although this extensive sampling was focussed on shallow marine ecosystems, some deep-water facies were also studied. AZ-corals have been found in 8 of the 49 outcrops so far.



TF 530 (Sangkuliran Bay)

Acknowledgements

30

Thanks to all the members of the Throughflow team. To Brian Rosen, Jill Darrell, Lindsey Douglas, and the V-factor Team (NHM). To Alex Ball and Thomasz Goral (SEM at NHM)

